








HEAD OFFICE

AHMEDABAD

40/A, Panchratna Industrial Estate, B/h. Vivek Steel, Changodar-382 213,



DARSHIT PATEL























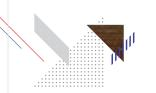
IN EVERY DESIGN



WOODEN & MARBLE









[www.manyaimpex.com]





Brazilian Sucupira FB-821 RW


















Country Oak

FB - 822 RW







www.manyaimpex.com







Antique Wood FB - 818

Mexican Teak

FB - 801



Finland Cherry FB - 807



Canadian Cherry FB - 802



California Walnut FB - 815



Laurel Wood FB - 813



Ebony FB - 808




Gemini Oak FB - 809



Burn Walnut FB - 816







[www.manyaimpex.com]








FB - 814



Brazilian Walnut FB - 804









Sisam Wood FB - 810



Rose Wood FB - 811




African Sapeli



Congo Sapeli FB - 806










www.manyaimpex.com








Travertine Crema FB - 702

Emperador Dark

FB - 705



Italian Black FB - 708



Forest Green FB - 707



Italian Brown FB - 709



Brown Fire



Statuario



Dove Grey FB - 721



Onyx Green FB - 706



THE JOY OF SMOOTH CRAFTSMANSHIP.







www.manyaimpex.com

Technical Specification

Panel's Physical Properties

Product Grade	Panel Thickness	Coil Thickness	Core Thickness	Top Coil Coating Thinckness	Back Coil Coating Thickness
FLX-450-Platinum	4.0 mm	0.50 mm	3.0 mm	26 μ ± 2 μ Beckers/PPG Germany	7 μ ± 2 μ Primer Coat
FLX-425-Gold	4.0 mm	0.25 mm	3.5 mm	26 μ ± 2 μ Beckers/PPG Germany	7 μ ± 2 μ Primer Coat
FLX-325-Gold	3.0 mm	0.25 mm	2.5 mm	26 μ ± 2 μ Beckers/PPG Germany	7 μ ± 2 μ Primer Coat

Product Tolerance

Width	± 2.0 mm	Coil Thickness	± 0.02 mm		
Length	± 4.0 mm	Panel Thickness	± 0.20 mm		
Squareness	Maximum 5 mm	Bow	Maximum 0.5 % of width and/or Length		
Thickness	± 0.20 mm for 3 mm to 6 mm				

Surface defect: Surface shall not have any irregularities such as roughness, bucking and other imperfections.

Standard Dimension

Thickness: 3 mm to 6 mm

Size: 1220 x 2440 mm | 1220 x 3050 mm | 1220 x 3660 mm

(Special Thickness and Sizes Available on Request)



Important Note

To avoid possible reflection differences, it is recommended to install the panel in the same direction as marked on the protective peel-off film. Color may vary from batch to batch, kindly ask for a sample. For installation, please follow the international standards.















